Interpretability for Decision Support in Intensive Care

Intensive-Care Setting

Intensive-care clinicians are presented with large quantities of measurements from *multi***ple monitoring systems.** The limited ability of humans to process complex information can hinder the timely recognition of patient deterioration. High numbers of rule-based alarms lead to **alarm fatigue**.



Source: Nihon Kohden Inc.

Personalized Decision Support

Machine learning enables the development of *personalized early-warning* systems, harvesting **all information** available for an ICU patient (patient history, demographics, vital monitoring, lab results, machine-based patient support, treatment, -omics), and with a much *lower false-alarm rate* than conventional rule-based systems¹.

Interpretability in Clinical Practice

To be adopted in a *clinical work-flow*, alarms issued must be interpretable. This is needed for the clinical personnel to (i) **trust** the alarm, and (ii) **tailor the reaction** to the alarm. Hence, there is a requirement to tune the trade-off between model interpretability and performance².

Interpretability for Timeseries

Medical timeseries pose *multiple challenges* for interpretability:

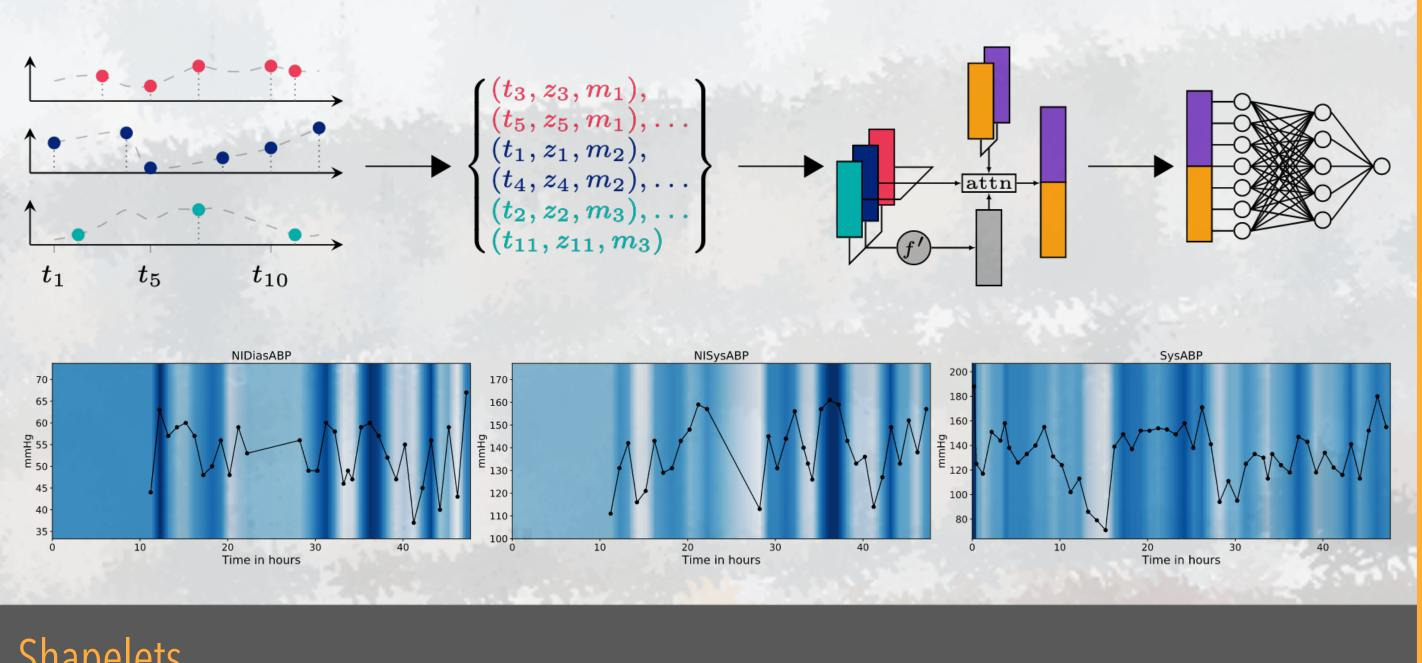
- **Non-linearity:** Models may not only react to a singular measurement, yet to a combination of measurements interacting across modalities and/or time
- **Irregular sampling:** How relevant points in time be determined, if not all (relevant) measurements are present at all times
- **Non-random missingness:** Both the presence and absence of a measurement may be relevant

Interpretability in AI, Banff International Research Station, Banff, CA, May 1st – 6th, 2022

Approaches

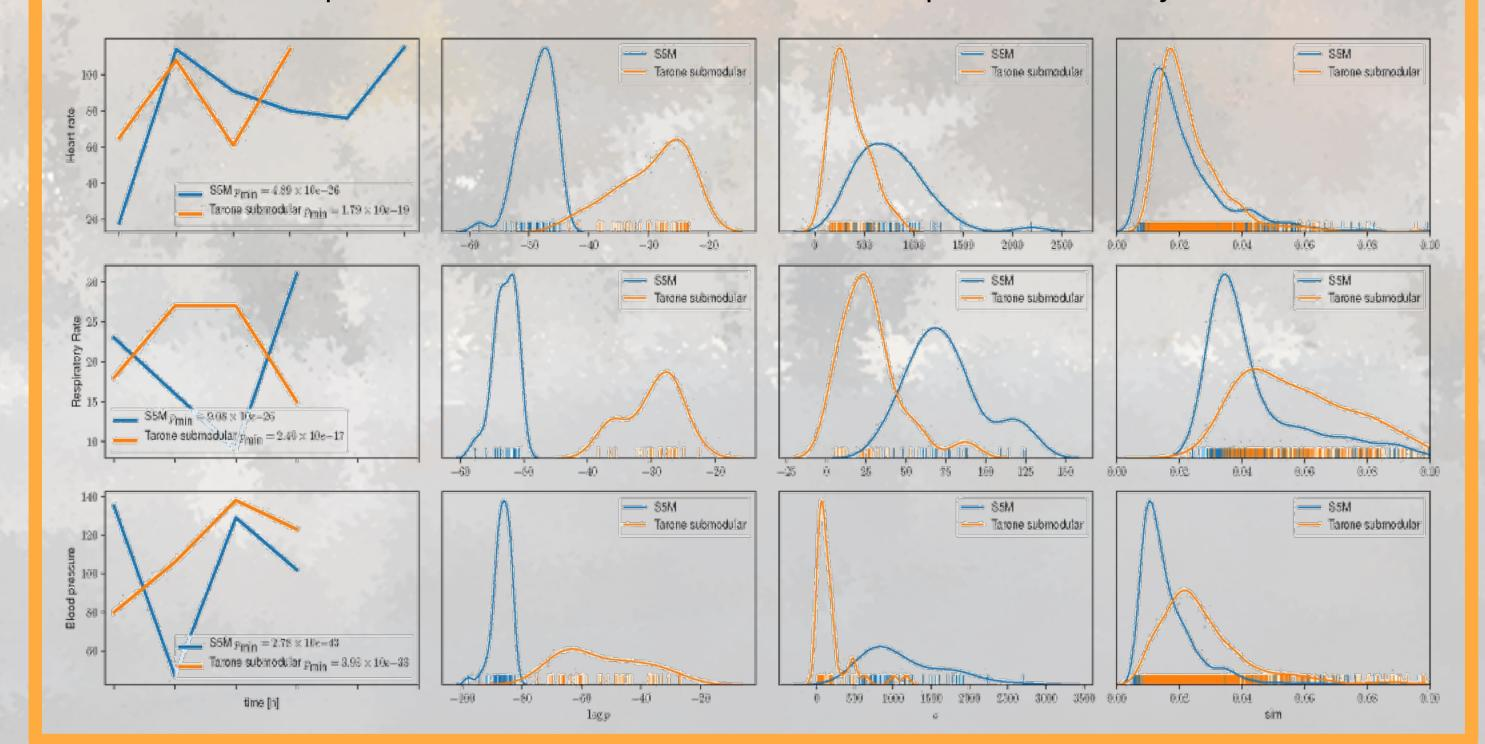
Attention Mechanisms

SeFT³: Input is a multivariate timeseries represented as sets of observations. Each observation *j* is a tuple (t_j , z_j , m_j), comprising time t_j , value z_j , and moda-lity m_j . Set elements are **summarized via a function** f'. Conditional on both the summary and individual set elements an attention mechanism is applied to learn the importance of individual observations. Results of all attention heads are concatenated and used as input for the final classification layers.



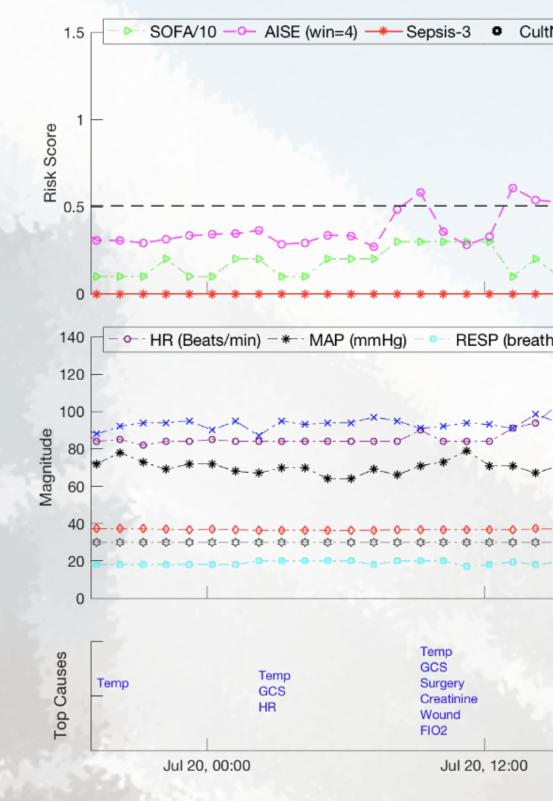
Shapelets

S5M⁴: Retrieves short **subsequences** that (i) occure in the data, (ii) are statistically **signi**ficantly associated with a phenotype, and (iii) are of manageable quantity while maximizing *structural diversity*. Diversity is achieved by pruning non-representative shapelets via submodular optimization. This increases the statistical power and utility.

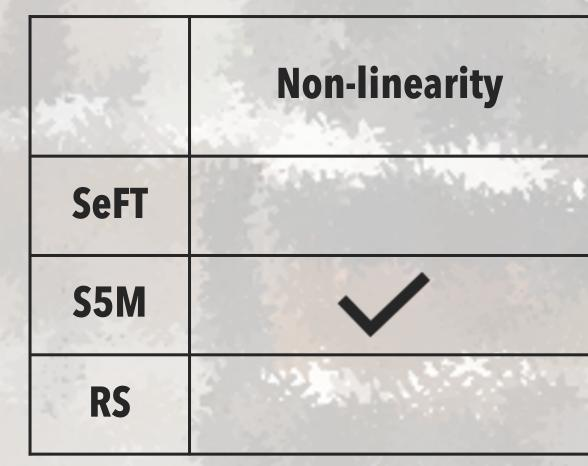


Relevance Scores

RS⁵: Similar to **saliency maps** in deep learning, computed by taking the **gradient of a risk score** with respect to all input features and multiplied by the latter. The resulting relevance score deems an input feature relevant if it is both present and the model reacts to it. Relevance scores above the 95th percentile are reported.



Open Problems



References

- 26.3 (2020): 364-373
- tion study." JMIR med. inf. 8.7 (2020): e15182.
- [3] Horn, M., et al. "Set functions for time series." Int. conf. on machine learning. PMLR, 2020.
- mining." Bioinf. 36.2 (2020): i840-i848.
- 46.4 (2018): 547.

Swiss National **Science Foundation**

Time				
Time				
	Jul 21, 00:00 (hours)	Jul	21, 12:00	Jul 22,
mp CS ingery eatinine ound	Temp GCS Surgery Resp Creatinine Wound FIO2	- ↔ - ↔ - ↔ - ↔ - ↔ - ☆ - ☆ - ☆ - ☆ - ☆ - ☆ - ☆ - ☆ -	Temp GCS Surgery	GCS Surgery Resp Creatinine Wound HR BPV1 Lactate
-* - * - * -* -* -* -* -* -*		~*~* [*] ***	* * * * *	×
				00
* * * * * *	* * * * * * * * * * * * * * * * * * *	* * * * * *	* * * * * *	* *
		+ +	<u><u></u> <u></u> <u></u> <u></u> </u>	
				: •
	ABX			

Irregular Sampling	Non-random Missingness
in the second	

[1] Hyland, S. L., *et al.* "Early prediction of circulatory failure in the intensive care unit using machine learning." Nat. med.

[2] Sendak, M. P., et al. "Real-world integration of a sepsis deep learning technology into routine clinical care: implementa-

[4] Gumbsch, T., et al. "Enhancing statistical power in temporal biomarker discovery through representative shapelet

[5] Nemati, S., et al. "An interpretable machine learning model for accurate prediction of sepsis in the ICU." Crit. care med.

ETHzürich DBSSE